




# NOVOFOIL Potentiometric Sensors with membrane collector

Series LFP



### Special features

- flat profile
- resistant to dirt, dust or liquid
- very robust
- very good linearity up to
- <±0.3 %
- long life
- temperature resistant up to +105° C
- protection class IP 67

#### Technology

The sensors for linear position measurement consist of an FR4 substrate and a collector foil, which are separated by a spacer.

On the FR4 substrate, the potentiometer track is applied in a screen-printing process. On the opposite sheet, the collector foil, a low-ohmic collector track is printed. A mechanical pressure, usually performed by a simple pin, contacts the potentiometer track with the collector track.

Novotechnik is firmly committed to a technology with FR4 substrates. This technique allows the use of standard methods of the potentiometer technology. With our approved screen printing inks and a subsequent linearization step, high life data and very good linearity values can be achieved over the lifetime.

## Benefits

When using the pin operated version, the cover sheet, which absorbs the forces of the actuating pin, is designed in the form of an FR4-Prepreg. Therefore the sensor can be operated up to  $+125^{\circ}$  C temperatures.

Polyester based solutions, available on the market today, do not withstand these temperatures. They are not linearized and are also very critical in the application, because even small dust particels between the sensor and the adhesive surface lead to failures.

Membrane sensor potentiometers are very flat and can be glued to plane surfaces in the required form. Apart from linear designs are also rotary systems producible.

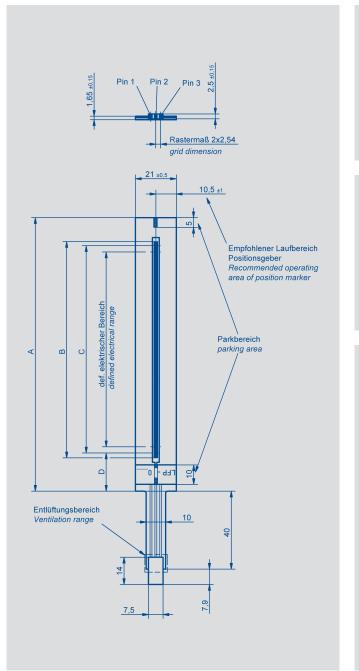
#### Description

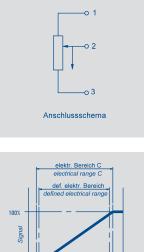
Description					
Substrate	Glass filled epoxy				
Fixings	Flipside adhesive film				
Position marker	Pressure pin, stainless steel with external thread N and pressed-in POM-ball with spring				
Resistance element and collector	Conductive plastic				
Electrical connections	Flex wire 40 mm with 3-pin female connector, Pitch 2.54 mm Socket housing: Crimpflex OF 03 Female contacts: Crimpflex 11506-12				

Another advantage is the hermetically sealed structure of the membrane sensor potentiometer. Dirt, dust or humidity can not invade the sensor and therefore the use in a difficult environment is possible. It must be emphasized that the handling is very simple since the sensitive potentiometer track is protected by the cover sheet.

## Applications

Similar to the classic wiper potentiometer system there are various applications for this system e.g. adjustment systems in car- and truck seats, window lifter, convertible tops, mirror systems, medical devices, positioning of solar panels, robot systems, valve actuators and much more.

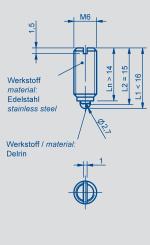





Optionales Zubehör optional accessories

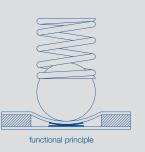
mech. Stellbereich B mechanical stroke B

0%









Novotechnik Messwertaufnehmer OHG

Postfach 4220 73745 Ostfildern (Ruit) Horbstraße 12 73760 Ostfildern (Ruit)

Tel. +49 711 44 89-0 Fax. +49 711 44 89-150 info@novotechnik.de www.novotechnik.de



Subject to changes. Printed in Germany.

© 02/2013

Typbezeichnung	LFP-0050	LFP-0100	LFP-0150	LFP-0200	LFP-0250	LFP-0300	LFP-0350	LFP-0400	LFP-0450	LFP-0500	
Electrical Data											
Defined electrical range	Standard 50	) mm up to 50	0 mm in 50 m	m steps,							mm
Electrical range	56.2	106.4	156.6	206.8	257.0	307.2	357.4	407.6	457.8	508.0	±0.2 mm
Total resistance	2	4	6	8	10	12	14	16	18	20	kΩ
Resistance tolerance	20										±%
Independent linearity	0.4	0.4	0.4	0.4	0.4	0.3	0.3	0.3	0.3	0.3	±%
Repeatability	typ. 0.05										mm
Hysteresis	typ. 0.25										mm
Recommended operating wiper current	<u>≤</u> 1										μA
Max. wiper current in case of malfunction	5										mA
Max. permissible applied voltage	30										V
Temperature coefficient of the output-to-applied voltage ratio	typ. 15										ppm/K
Insulation resistance (500 VDC)	≥ 10										MΩ
Dielectric strength (500 VAC, 50Hz)	<u>≤</u> 100										μA
Mechanical Data											
Mechanical range (dimension B)	60.2	110.4	160.6	210.8	261.0	311.2	361.4	411.6	461.8	512.0	±2 mm
Length element (dimension A)	89.6	140.4	191.2	242.0	292.8	343.6	394.4	445.2	496.0	546.8	±0.5 mm
Initial zone (dimension D)	19.3	19.6	19.9	20.2	20.5	20.8	21.1	21.4	21.7	22.0	±1 mm
Width element	21								±0.5 mm		
Thickness element	1.65										±0.15 mm
Environmental Data											
Temperature range	-25+105; -40+125 with limited performance °C										
Operating humidity range	095 (no condensation)										% R.H.
Vibration DIN IEC 68T2-6	52000 A <sub>max</sub> = 0.75 a <sub>max</sub> = 20										Hz mm g
Shock DIN IEC 68T2-27	50 11										g ms
Life	> 25 x 10 <sup>6</sup>										movements
Adjustment speed	1.0										m/s max.
Pressure force position marker	2										±1 N
Protection class DIN EN 60529	IP 67, excep	ot electrical co	nnection								

Order designations

order designations						
Туре	ArtNo.					
LFP-0050-001-001-001	043502					
LFP-0100-001-001-001	043504					
LFP-0150-001-001-001	043506					
LFP-0200-001-001-001	043508					
LFP-0250-001-001-001	043510					

 Type
 Art.-No.

 LFP-0300-001-001-001
 043512

 LFP-0350-001-001-001
 043514

 LFP-0400-001-001-001
 043516

 LFP-0450-001-001-001
 043518

 LFP-0500-001-001
 043520

 other lengths on request.
 043510

#### Recommended accessories

Pin Z-LFP-P01, Art.No. 070301.

#### Important

All values specified in this data sheet for linearity, lifetime and temperature coefficient are only valid for a sensor used as a voltage divider with virtually no load applied to the wiper  $(I_e \leq 1 \ \mu A)$ .

In case of longer standstill periods of position marker at a position, it can lead to change in the linearity. Therefore, in case of longer standstill periods, it is recommended not "parking" the position markter in the electrical field.